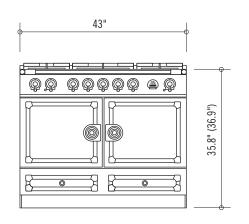
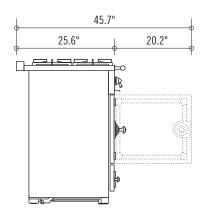
110 DUAL FUEL: C1





The original CornuFé range, this 43" range is your first La Cornue love. It's available in 8 classic colors, 4 Suzanne Kasler Couleurs and 3 trim accent choices of Polished Brass, Satin Chrome and Polished Chrome. The CornuFé 110 features two electric convection ovens, one of which is a seven mode multifunction oven, the other an electric convection oven, five powerful gas burners and one large storage drawer.







SPECIFICATIONS

CORNUFÉ 110: c1

1092 W x 650 D x 910 (937 max) H (mm) 43 W x 25.6 D x 35.8 (36.9 max) H (inches) 350 lb. uncrated, 465 lb. crated High-performance 5 burner gas cooktop Double electric convection ovens

Gas Burners:

1 17,500 BTU Central Burner
3 12,000 BTU Burners
1 6,000 BTU Simmer Burner (down to 600 BTU)
Solid Brass Burners Enamel-Capped with Thermocouple Safety Mechanism

POWER AND FUEL

Voltage: 240v; 60Hz, 21 AMP Gas connection: 1/2 inch NPT at rear right-hand side Natural gas range with propane conversion kit included

Ovens:

French side-swing enameled steel doors

2 Electric Convection Ovens, one of which features 7 cooking modes

4 Interior Oven Racks Included (2 flat racks, 2 dropped racks)

2 Enamel Baking Trays and 1 Trivet

Left Oven: 430 W x 370 D x 380 H (mm)

16.9 W x 14.6 D x 15 H (inches)

2.2 cubic feet

Right Oven: 430 W x 370 D x 410 H (mm)

16.9 W x 14.6 D x 16.2 H (inches)

2.39 cubic feet

Range Accessories: Plaque Adaptor Kit, Wok Ring,

Grill/Griddle Plate

HIGH-ALTITUDE KIT

Required for elevations above 5,000 feet Natural Gas High-Altitude Kit "A037977" Propane High-Altitude Kit "A037982"

FINISHES

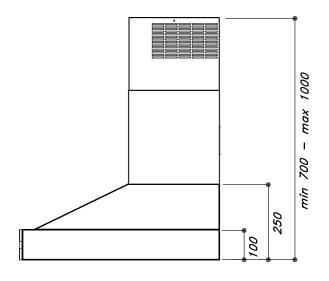
Eight Standard Body Colors: Gloss Black, Matte Black, Stainless Steel, Ivory, Pure White, Dark Navy Blue, Royal Blue and Provence Blue Four Suzanne Kasler's Collection Colors: Liberte, Blanc, Tapestry and Roquefort

Three Trim Options: Stainless Steel with Satin Chrome accents, Stainless Steel with Polished Brass accents, Stainless Steel with Polished Chrome accents *Side panels are stainless steel for all colors except Gloss Black, Matte Black and Dark Navy Blue ranges have flat black side panels.

110: C1



CORNUFÉ SERIES HOOD



CORNUFÉ 110 HOOD: H1

1100 W x 650 D x 700 H (mm)
43.3 W x 25.6 D x 27.5 H (inches)
Traditional wall-mounted chimney hood
Available in all color and trim options
4-Speed Variable Motor
One 600 CFM blower — unobstructed air flow with Ø6" duct
Remote Control and In-Hood Activation Controls
Three 20W high-intensity Halogen lights
2 dishwasher-safe baffle filters with grease capture system

Voltage: 120v; 60Hz, total rating: 425W, 3.6 AMP Telescopic flue cover extends to maximum hood height of 39.3" (1000 mm)

CORNUFÉ SERIES DETAILS & ACCESSORIES

STANDARD BODY COLORS

Matte Black
Gloss Black
Stainless Steel
Pure White
lvory
Dark Navy Blue
Royal Blue
Provence Blue

TRIM OPTIONS

	Trim	Accents	Rails
N	Stainless Steel	Satin Chrome	Stainless Steel
F	Stainless Steel	Polished Brass	Polished Brass
Р	Stainless Steel	Polished Chrome	Polished Stainless Steel

Note: The Polished Brass Trim is natural, non coated metal and will patina over time.

SUZANNE KASLER COLOR COLLECTION

T	Liberte (Special Order)
С	Blanc
Α	Tapestry
Q	Roquefort

 $\label{please confirm inventory status at time of order.} \\$

ACCESSORIES (AVAILABLE FOR 110 AND 90):

Part Number	Description
CFEBPLATE	French Plaque for CornuFé 110 Dual Fuel Ranges
CFEBPLATE90	French Plaque for CornuFé 90 Dual Fuel Ranges
CFEGRIDDLE	Grill/Griddle Plate for all CornuFé Dual Fuel Ranges
P050553	Wok Adapter for all CornuFé Dual Fuel Ranges
A037977	High Altitude Kit -
	Natural Gas for all CornuFé Dual Fuel Ranges
A037982	High Altitude Kit -
	Propane for all CornuFé Dual Fuel Ranges
09KIRSIR01	Recirculating kit for CornuFe Hood
P030292	CornuFé 110 Extra Flat Rack
CFDF5BB	CornuFé Dual Fuel set of 5 Brass Burners